







Synchronous Instruction: Time with the teacher; the teacher conducts lessons with the whole class online

Asynchronous Instruction: Independent learning time; the teacher is available for office hours and may work with small groups of students





## SYNCHRONOUS/ASYNCHRONOUS VIRTUAL INSTRUCTION SCHEDULE

**GRADES 7-12, B LUNCH** 

**Grade 7-12** students will have varying synchronous/ asynchronous instruction times based on when their lunch is scheduled: B **Lunch or C Lunch** 

•			
Periods	A,B,E Days	C,D,F Days	
HR (8:05-8:09)	Schoology Announcements: Letter Day		
1 (8:13-8:55)			
2 (8:59-9:41)			
3 (9:45-10:27)	Synchronous Instruction	Asynchronous Instruction	
4 (10:31-11:13)			
5 (11:17-11:59)			
- W	LUNCH (12:03-12:32)		
6L (12:36-1:18)			
7 (1:22-2:04)	Asynchronous Instruction	Synchronous Instruction	
8	old all questions until the end of the presentation.		



# At the end of the 6-day cycle, all students would receive at least 60% of their instruction SYNCHRONOUSLY:

- 50% scheduled synchronous instruction
- At least an additional 10% of the time <u>per student</u> is builtin during ASYNCHRONOUS days via small groups, oneon-one sessions and office hours.



## SYNCHRONOUS/ASYNCHRONOUS VIRTUAL INSTRUCTION SCHEDULE

GRADES 7-12, C LUNCH

Schoology Announce Synchronous Instruction	Asynchronous Instruction	
Synchronous Instruction	Asynchronous Instruction	
	Asynchronous Instruction	
LUNCH (12:49-1:18)	2	
Asynchronous Instruction	Synchronous Instruction	

Please hold all questions until the end of the presentation.

# ACE/BDF Classes

- Will have adjusted times for Synchronous/Asynchronous learning to comply with instructional minutes: 2 synchronous sessions per cycle:
  - Teachers will inform affected students and parents on their syllabus and introductory letters

## VIRTUAL INSTRUCTION EXPECTATIONS....

#### STUDENT EXPECTATIONS

Synchronous Instruction	Asynchronous Instruction	
Students will be expected to	Students will be expected to	
Login to class on time     Be an active participant and stay on task:         Respond to teacher requests during the lesson         Complete tasks assigned         Partake in whole group discussions      Engage in the lesson:         Ask questions         Share your ideas      Adhere to the BPS Acceptable Technology Use	<ul> <li>Complete all assigned work</li> <li>Attend one-on-one sessions, as scheduled by your teachers</li> <li>Attend group sessions, as scheduled by your teachers</li> <li>Reach out when you need assistance:         <ul> <li>With your work</li> <li>With technology</li> <li>For any social/emotional concerns</li> </ul> </li> </ul>	



# VIRTUAL INSTRUCTION EXPECTATIONS....

How we support our special populations...
SWDs & ELLs

#### TEACHER EXPECTATIONS

#### Synchronous Instruction

#### Teachers will be expected to...

- Teach lessons virtually to their students
- Assess student progress
- Provide appropriate supports for all students
- Communicate progress to students

#### Co-Teachers will be expected to ...

- Plan appropriate supports for students based on IEPs
  - Differentiation based on individual students
- Provide one-on-one or small group assistance throughout the lesson via chat function

## Asynchronous Instruction Teachers will be expected to...

- Assign work to students based on instruction provided during the synchronous time
- Coordinate and lead small groups for students who struggled or excelled during synchronous instruction
- Coordinate and lead one-on-one sessions for students who struggled or excelled during synchronous instruction
- Be available for "Office Hours" on Wednesdays based on Department Schedule
- Communicate progress with parents/caregivers on a weekly basis

#### Co-Teachers will be expected to ...

- Supplement lessons to address skills student(s) demonstrate difficulties with
  - Pre-Teach vocabulary
  - Recycle previously taught content
- Coordinate and lead small groups for students who struggled during synchronous instruction
- Coordinate and lead one-on-one sessions for students who struggled during synchronous instruction
- Be available for "Office Hours" on Wednesdays based on Department Schedule
- Communicate progress with parents/caregivers on a weekly basis

Please hold all guestions until the end of the presentation.

## **EXTENSION ACTIVITIES: Asynchronous Instruction**



- Discussion Boards
- Small Group Work
- One-on-One Sessions
- Online Platforms: Lexia, MobyMax, Castle Learning





Please hold all questions until the end of the presentation.

- Project-Based
   Learning assignments
   with check-points
   built-in
- Individual Student Research
- Independent Reading Tasks



## **EXTENSION ACTIVITIES: Homework**

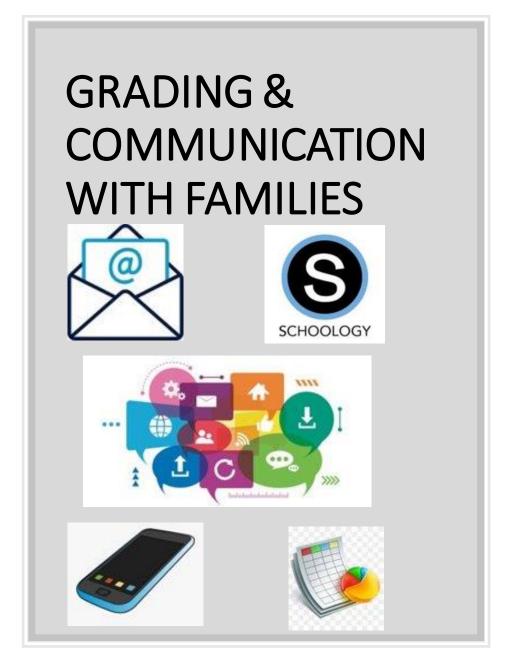
HOMEWORK			
	English, Social Studies,	Science, Math, Electives	
	World Languages		
Grades 7-8	15 minutes maximum per subject*		
Grades 9-10	20 minutes maximum per subject*		
Grades 11-12	25 minutes maximum per subject*		
*Consider Education at adoption to will be assigned about at time intermed a dispersion with their IED			

## GRADING DURING VIRTUAL & HYBRID INSTRUCTION....

"The existing District grading policy will be implemented equitably in either a hybrid or remote learning model.

Board Regulation 7210R outlines the District's grading procedures. However, in this unprecedented time, we must recognize that some students may be experiencing traumatic situations in their personal lives, may be in unstable living conditions, or may have taken on additional responsibilities in the home. Teachers should take such factors into consideration and allow time extensions and/or provide affected students with the opportunity to revise/resubmit work in order to meet the learning objective of the lesson. In addition, after working with the teacher, a school counselor, and administrator, it may be determined that certain students require further consideration (e.g., death in the immediate family, prolonged illness). If this is confirmed, students may receive an Incomplete for the marking period and be granted an extension to submit work.

A grading committee will be called to provide feedback and make recommendations for continued improvement of related policy and procedures."



HR Check-In

- Teachers, Assistants, Aides
- Small Groups
- Individualized Attention

Attendance Team

- Absences
- Connectivity Concerns

SST

- Attendance Referrals
- Social-Emotional Referrals
  - Group Supports

Administration

- Individual Support Plans
- Parent/Teacher/Student Conferences

## What is the Check & Connect System?





STAFF (FAMILY LIAISONS)

**PARENTS** 

**ADMINISTRATORS** 

**SST & SUPPORTS** 

## Two Levels of Support

### 1. Daily Check & Connect:

#### SOCIAL-EMOTIONAL SUPPORT

- During Homerooms
- Participation in "circle time"
- Participation in a group via Schoology/TEAMS for daily check-in



### 2. Weekly Check & Connect:

#### **ACADEMIC SUPPORT**

- Communication with families from classroom teachers
- Teachers may reach out to discuss students who struggled/excelled during the week
- Teachers may email parents: encouragement, highlighting accomplishments

## **Check & Connect Groups**

- Grades 5-6: Mrs. Potempa & Ms. Tomaino
- Grades 7-8: Mr. Fredo & Ms. Lukasik
- Grades 9-10: Mrs. Dulak & Mrs. LaRuffa
- Grades 11-12: Mrs. Cotto & Mr. VanRemmen

Staff Members provide support to students/families



Staff Members refer students to Tier 2 services: academic and social/emotional supports




Tier 2 Members refer students for Tier 3 Supports: P/T Conferences, Individual Student Plans

## **GRADING & COMMUNICATION WITH FAMILIES**





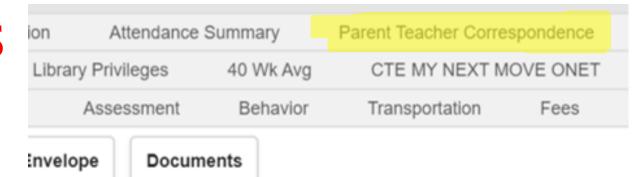




### **TTENDANCE**

**CADEMICS** 

TTITUDE



## First Days of School: Week of 9/7

- TUESDAY 9/8 -- First day for students (Synchronous Instruction ALL DAY)
- WEDNESDAY 9/9 -- B Day Asynchronous/Synchronous Instructional Schedule followed
- THURSDAY 9/10 -- Synchronous Instruction ALL DAY
- FRIDAY D Day Asynchronous/Synchronous Instructional Schedule followed
  - Teachers will...
    - Build in time for relationship-building
    - Be FLEXIBLE expect technology concerns to arise
    - Begin curriculum/pacing guides on 9/21/20



Periods have been shortened to 21 minutes

## First Days of School: Tuesday 9/8 and Thursday 9/10 Synchronous "Meet and Greet" Days

Grades 5-6	Grades 7-12 B LUNCH	Grades 7-12 C LUNCH
Periods	B LONCH	CLONCH
HR	HR	HR
(8:05-8:09)	(8:05-8:09)	(8:05-8:09)
1	1	1
(8:13-8:34)	(8:13-8:34)	(8:13-8:34)
2	2	2
(8:59-9:20)	(8:59-9:20)	(8:59-9:20)
3	3	3
(9:45-10:06)	(9:45-10:06)	(9:45-10:06)
4	4	4
(10:31-10:52)	(10:31-10:52)	(10:31-10:52)
LUNCH	5	5
(11:17-11:49)	(11:17-11:38)	(11:17-11:38)
5	LUNCH	6E
(11:50-12:11)	(12:03-12:32)	(12:03-12:24)
6E/6L	6L	LUNCH
(12:36-12:57)	(12:36-12:57)	(12:49-1:18)
7	7	7
(1:22-1:43)	(1:22-1:43)	(1:22-1:43)
8	8	8
(2:08-2:29)	(2:08-2:29)	(2:08-2:29)

#### "Meet and Greet" Days - This is the 1st Day of Instruction

- Time for Teachers and Students to check if technology works.
- Time for an initial meet and greet quick "get to know" activity with follow-up assignments

Please hold all questions until the end of the presentation.

## First Day of School 9/8/2020-Best Case Scenario

### Log on

Log on to Schoology, you will be following your schedule.

#### See

At the top, you will see Courses, Groups, Resources and Grades. Click on Courses. You should see your first period course listed.

#### Have

Your teacher will have directions after you click on that course. The directions should include a link to "Microsoft Teams". Once you click the Microsoft Teams link, you will see your teacher.

#### Follow

Follow the schedule above and sign into each class in this format.

## First Day of School – Worst Case Scenario

- If on 9/8/2020 you can't log on to Schoology, email your homeroom teacher and they will email you back at some point during the day with further directions.
- If on 9/8/2020 you can log on to Schoology but your first period course is not listed, please do not panic. Just log off and try again second period. Continue to do this for all of your courses at their scheduled time. It may not work all day. That is something that we hope does not happen, but we do not want anyone panicking if students can't see courses or have live instruction. The Schoology platform will take you to your courses. The Microsoft Teams link will take you to live instruction with your teacher. If neither work on 9/8, then try again during homeroom on 9/9.
- Mrs. Cotto will send a Schoology message to all students on 9/8 at 8:05am, 10:50am, and 2:25pm with updates.



# Instructional Supplies

Pick-Up will start the week of September 14<sup>th</sup>



## Technology Help

- IT Help Line: 816-7100
- Walk in assistance/laptop/hot spot pick up: 1515 South Park Ave.
  - 10-4 Monday-Friday beginning 9/8
- Schoology Training for families: <a href="https://forms.gle/UKWoe9xMy5Jv7zmo6?fbclid=lwAR248mtDWE">https://forms.gle/UKWoe9xMy5Jv7zmo6?fbclid=lwAR248mtDWE</a> u5Lfkl4vfpeRgBZ7pzMWSYBV9jDVb6yvxnnOwmsk8a0Vp-qho
- Free Microsoft Teams training through Microsoft: <a href="https://www.microsoft.com/en-us/education/training-and-events">https://www.microsoft.com/en-us/education/training-and-events</a>
- Email <a href="mailto:cdulak@buffaloschools.org">cdulak@buffaloschools.org</a> for any questions or concerns

# Suggestions for Students

#### 1. Establish routines and expectations

It is important to develop good habits from the start.
 Chunk your days into predictable segments. Get up, get dressed and ready to learn at a reasonable time. Keep normal bedtime routines. Don't stay up late and sleep in!

#### 2. Choose a good place to learn

 Set up a physical location that's dedicated to schoolfocused activities. Make sure it is quiet, free from distractions and has a good internet connection. Practice good digital safety.

# Suggestions for Students

#### 3. Stay in touch

 Teachers will mainly be communicating regularly through our online platforms. Reach out to teachers, school leaders and counselors but understand it may take a day or two for us to respond. If you have concerns, let someone know!

#### 4. Own your learning

• Do your part. Struggling is allowed and encouraged! Becoming independent takes lots of practice. At Olmsted, you usually engage with other students and multiple adults hundreds of times each day. Many of these social interactions will continue from a distance, but they will be different. You cannot replace them all, and that's OK.

# Suggestions for Students

# 5. Begin and end the day by looking at your schedule

- In the morning, you might think:
  - What classes/subject do I have today?
    - Do I have any assessments?
    - How will I spend my time?
    - What resources do I need?
- At the end of the day you might think:
  - How far did I get in my learning tasks today?
  - What did I discover? What was hard?
  - What could I do to make tomorrow better?



As a team, we can make this year one of our best years! Let's hold on the Olmsted values that foster *innovation*, *creativity*, and *reflection* in a family of learners.

